
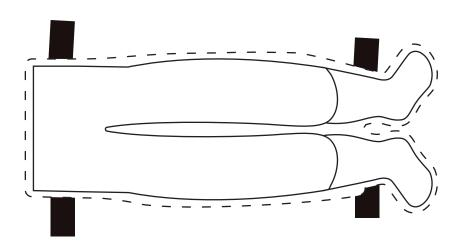
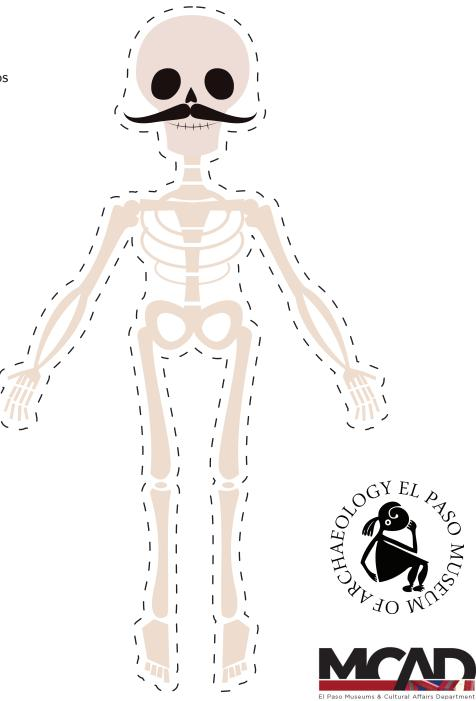
Paper Skeleton Dolls

- 1. Cut out your skeleton doll.
- 2. Cut out clothes and accessories. Do not cut off the tabs.
- 3. Pick an outfit, place it on top of your skeleton doll and fold the tabs behind it to secure it in place.
- 4. Combine outfits to create your favorite!









- 1. Cut out your skeleton doll.
- 2. Cut out clothes and accessories. Do not cut off the tabs.

